Merlin: Specification Inference for Explicit Information Flow Problems

Benjamin Livshits, Aditya V. Nori, Sriram K. Rajamani Microsoft Research Anindya Banerjee *
IMDEA Software, Madrid, Spain

Abstract

The last several years have seen a proliferation of static and runtime analysis tools for finding security violations that are caused by *explicit information flow* in programs. Much of this interest has been caused by the increase in the number of vulnerabilities such as cross-site scripting and SQL injection. In fact, these explicit information flow vulnerabilities commonly found in Web applications now outnumber vulnerabilities such as buffer overruns common in type-unsafe languages such as C and C++. Tools checking for these vulnerabilities require a specification to operate. In most cases the task of providing such a specification is delegated to the user. Moreover, the efficacy of these tools is only as good as the specification. Unfortunately, writing a comprehensive specification presents a major challenge: parts of the specification are easy to miss, leading to missed vulnerabilities; similarly, incorrect specifications may lead to false positives.

This paper proposes MERLIN, a new approach for automatically inferring explicit information flow specifications from program code. Such specifications greatly reduce manual labor, and enhance the quality of results, while using tools that check for security violations caused by explicit information flow. Beginning with a data propagation graph, which represents interprocedural flow of information in the program, MERLIN aims to automatically infer an information flow specification. MERLIN models information flow paths in the propagation graph using probabilistic constraints. A naïve modeling requires an exponential number of constraints, one per path in the propagation graph. For scalability, we approximate these path constraints using constraints on chosen triples of nodes, resulting in a cubic number of constraints. We characterize this approximation as a probabilistic abstraction, using the theory of probabilistic refinement developed by McIver and Morgan. We solve the resulting system of probabilistic constraints using factor graphs, which are a well-known structure for performing probabilistic inference.

We experimentally validate the MERLIN approach by applying it to 10 large business-critical Web applications that have been

Permission to make digital or hard copies of all or part of this work for personal or classroom use is granted without fee provided that copies are not made or distributed for profit or commercial advantage and that copies bear this notice and the full citation on the first page. To copy otherwise, to republish, to post on servers or to redistribute to lists, requires prior specific permission and/or a fee.

PLDI'09, June 15–20, 2009, Dublin, Ireland. Copyright © 2009 ACM 978-1-60558-392-1/09/06. . . \$5.00

analyzed with CAT.NET, a state-of-the-art static analysis tool for .NET. We find a total of 167 new confirmed specifications, which result in a total of 322 *additional* vulnerabilities across the 10 benchmarks. More accurate specifications also reduce the false positive rate: in our experiments, MERLIN-inferred specifications result in 13 false positives being removed; this constitutes a 15% reduction in the CAT.NET false positive rate on these 10 programs. The final false positive rate for CAT.NET *after* applying MERLIN in our experiments drops to under 1%.

Categories and Subject Descriptors D.3.4 [Processors]: Compilers; D.4.6 [Operating Systems]: Security and Protection—Information flow controls; D.2.4 [Software/Program Verification]: Statistical methods

General Terms Languages, Security, Verification **Keywords** Security analysis tools, Specification inference

1. Introduction

Constraining information flow is fundamental to security: we do not want secret information to reach untrusted principals (confidentiality), and we do not want untrusted principals to corrupt trusted information (integrity). If we take confidentiality and integrity to the extreme, then principals from different levels of trust can never interact, and the resulting system becomes unusable. For instance, such a draconian system would never allow a trusted user to view untrusted content from the Internet.

Thus, practical systems compromise on such extremes, and allow flow of *sanitized* information across trust boundaries. For instance, it is unacceptable to take a string from untrusted user input, and use it as part of a SQL query, since it leads to SQL injection attacks. However, it is acceptable to first pass the untrusted user input through a trusted *sanitization function*, and then use the sanitized input to construct a SQL query. Similarly, confidential data needs to be cleansed to avoid information leaks. Practical checking tools that have emerged in recent years [4, 21, 24] typically aim to ensure that all explicit flows of information across trust boundaries are sanitized.

The fundamental program abstraction used in the sequel (as well as by existing tools) is what we term the *propagation graph* — a directed graph that models all interprocedural explicit information flow in a program. The nodes of a propagation graph are methods, and edges represent explicit information flow between methods. There is an edge from node $m_1 \rightarrow m_2$ whenever there is a flow of information from method m_1 to method m_2 , through a method

^{*}Partially supported at Kansas State University by NSF grants ITR-0326577 and CNS-0627748 and by Microsoft Research, Redmond, by way of a sabbatical visit.

¹We do not focus on *implicit* information flows [27] in this paper: discussions with CAT.NET [21] developers reveal that detecting explicit information flow vulnerabilities is a more urgent concern. Existing commercial tools in this space exclusively focus on explicit information flow.

Figure 1. Simple cross-site scripting example

parameter, or through a return value, or by way of an indirect update through a pointer.

Following the widely accepted Perl taint terminology conventions [30] — more precisely defined in [14] — nodes of the propagation graph are classified as *sources*, *sinks*, and *sanitizers*; nodes not falling in the above categories are termed *regular* nodes. A source node returns tainted data whereas it is an error to pass tainted data to a sink node. Sanitizer nodes cleanse or untaint or endorse information to mediate across different levels of trust. Regular nodes do not taint data, and it is not an error to pass tainted data to regular nodes. If tainted data is passed to regular nodes, they merely propagate it to their successors without any mediation.

A classification of nodes in a propagation graph into sources, sinks and sanitizers is called an *information flow specification* or, just *specification* for brevity. Given a propagation graph and a specification, one can easily run a reachability algorithm to check if all paths from sources to sinks pass through a sanitizer. In fact, this is precisely what many commercial analysis tools in everyday use do [4, 24].

User-provided specifications, however, lead to both false positives and false negatives in practice. False positives arise because a flow from source to sink classified as offending by the tool could have a sanitizer that the tool was unaware of. False negatives arise because of incomplete information about sources and sinks.

This paper presents MERLIN, a tool that *automatically* infers information flow specifications for programs. Our inference algorithm uses the intuition that *most* paths in a propagation graph are secure. That is, most paths in the propagation graph that start from a source and end in a sink pass through some sanitizer.

Example 1 Consider a Web application code snippet written in C# shown in Figure 1. While method GetParameter, the method returning arguments of an HTTP request, is highly likely to be part of the default specification that comes with a static analysis tool and classified as a source, the method retrieving an HTTP header GetHeader may easily be missed. Because response.WriteLine sends information to the browser, there are two possibilities of cross-site scripting vulnerabilities on line 7 and line 8. The vulnerability in line 7 (namely, passing a tainted value returned by GetParameter into WriteLine without saniziting it first) will be reported, but the similar vulnerability on line 8 may be missed due to an incomplete specification. In fact, in both .NET and J2EE there exist a number of source methods that return various parts of an HTTP request. When we run MERLIN on larger bodies of code, even within the HttpRequest class alone, MERLIN correctly determines that getQueryString, getMethod, getEncoding, and others are sources missing from the default specification that already contains 111 elements. While this example is small, it is meant to convey the challenge involved in identifying appropriate APIs for an arbitrary application. \Box

Our approach. MERLIN infers information flow specifications using probabilistic inference. By using a random variable for each node in the propagation graph to denote whether the node is a source, sink or sanitizer, the intuition that most paths in a prop-

agation graph are secure can be modeled using one *probabilistic* constraint for each path in the propagation graph.

A probabilistic constraint is a path constraint parameterized by the probability that the constraint is true. By solving these constraints, we can get assignments to values of these random variables, which yields an information flow specification. In other words, we use probabilistic reasoning and the intuition we have about the outcome of the constraints (i.e., the probability of each constraint being true) to calculate values for the inputs to the constraints. Since there can be an exponential number of paths, using one constraint per path does not scale. In order to scale, we approximate the constraints using a different set of constraints on chosen triples of nodes in the graph. We show that the constraints on triples are a probabilistic abstraction of the constraints on paths (see Section 5) according to the theory developed by McIver and Morgan [19, 20].

As a consequence, we can show that approximation using constraints on triples does not introduce false positives when compared with the constraints on paths. After studying large applications, we found that we need additional constraints to reduce false positives, such as constraints to minimize the number of inferred sanitizers, and constraints to avoid inferring wrappers as sources or sinks. Section 2 describes these observations and constraints in detail. We show how to model these observations as additional probabilistic constraints. Once we have modeled the problem as a set of probabilistic constraints, specification inference reduces to probabilistic inference. To perform probabilistic inference in a scalable manner, MERLIN uses *factor graphs*, which have been used in a variety of applications [12, 35].

While we can use the above approach to infer specifications without any prior specification, we find that the quality of inference is significantly higher if we use the default specification that comes with the static analysis tool as the initial specification, using MERLIN to "complete" this partial specification. Our empirical results in Section 6 demonstrate that our tool provides significant value in both situations. In our experiments, we use CAT.NET [21], a state-of-the-art static analysis tool for finding Web application security flaws that works on .NET bytecode. The initial specification provided by CAT.NET is modeled as extra probabilistic constraints on the random variables associated with nodes of the propagation graph. To show the efficacy of MERLIN, we show empirical results for 10 large Web applications.

Contributions. Our paper makes the following contributions:

- MERLIN is the first practical approach to inferring specifications for explicit information flow analysis tools, a problem made important in recent years by the proliferation of information flow vulnerabilities in Web applications.
- A salient feature of our method is that our approximation (using triples instead of paths) can be characterized formally we make a connection between probabilistic constraints and probabilistic programs, and use the theory of probabilistic refinement developed by McIver and Morgan [19, 20] to show refinement relationships between sets of probabilistic constraints. As a result, our approximation does not introduce false positives.
- MERLIN is able to successfully and efficiently infer information flow specifications in large code bases. We provide a comprehensive evaluation of the efficacy and practicality of MERLIN using 10 Web application benchmarks. We find a total of 167 new confirmed specifications, which result in a total of 322 vulnerabilities across the 10 benchmarks that were previously undetected. MERLIN-inferred specifications also result in 13 false positives being removed.

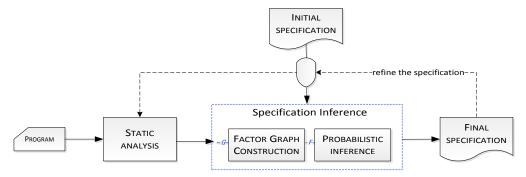


Figure 2. MERLIN system architecture.

Outline. The rest of the paper is organized as follows. Section 2 gives motivation for the specification inference techniques MERLIN uses. Section 3 provides background on factor graphs. Section 4 describes our algorithm in detail. Section 5 proves that the system of triple constraints is a probabilistic abstraction over the system of path constraints. Section 6 describes our experimental evaluation. Finally, Sections 7 and 8 describe related work and conclude.

2. Overview

Figure 2 shows an architectural diagram of MERLIN. MERLIN starts with an initial, potentially incomplete specification of the application to produce a more complete specification. Returning to Example 1, suppose we start MERLIN with an initial specification that classifies GetParameter as a source and WriteLine as a sink. Then, the specification output by MERLIN would additionally contain GetHeader as a source. In addition to the initial specification, MERLIN also consumes a propagation graph, a representation of the interprocedural data flow. Nodes of the propagation graph are methods in the program, and edges represent explicit flow of data.

Definition 1. A propagation graph is a directed graph $G = \langle N_G, E_G \rangle$, where nodes N_G are methods and an edge $(n_1 \rightarrow n_2) \in E_g$ indicates that there is a flow of information from method n_1 to method n_2 through method arguments, or return values, or indirectly through pointers.

The propagation graph is a representation of the interprocedural data flow produced by static analysis of the program. Due to the presence of virtual functions, and information flow through references, a pointer analysis is needed to produce a propagation graph. Since pointer analyses are imprecise, edges of a propagation graph approximate information flows. Improving the accuracy of propagation graph involves improving the precision of pointer analysis, and is beyond the scope of this paper. In our implementation, CAT. NET uses an unsound pointer analysis, so there could be flows of data that our propagation graph does not represent. Even though propagation graphs can have cycles, MERLIN performs a breadthfirst search and deletes the edges that close cycles, resulting in an acyclic propagation graph. Removing cycles greatly simplifies the subsequent phases of MERLIN. As our empirical results show, even with such approximations in the propagation graph, MERLIN is able to infer useful specifications.

Example 2 We illustrate propagation graphs with an example.

```
public void TestMethod1() {
   string a = ReadData1();
   string b = Prop1(a);
   string c = Cleanse(b);
   WriteData(c);
}

public void TestMethod2() {
   string d = ReadData2();
   string e = Prop2(d);
   string f = Cleanse(e);
   WriteData(f);
}

Cleanse

WriteData

WriteData
```

In addition to two top-level "driver" methods, TestMethod1 and TestMethod2, this code uses six methods: ReadData1, ReadData2, Prop1, Prop2, Cleanse, and WriteData. This program gives rise to the propagation graph shown on the right. An edge in the propagation graph represents explicit flow of data; i.g., the value returned by Prop1 is passed into Cleanse as an argument. The edge from Prop1 to Cleanse represents this flow.

2.1 Assumptions and Probabilistic Inference

The crux of our approach is probabilistic inference: we first use the propagation graph to generate a set of probabilistic constraints and then use probabilistic inference to solve them. MERLIN uses factor graphs (see Section 3) to perform probabilistic inference efficiently. As shown in Figure 2, MERLIN performs the following steps: 1) construct a factor graph based on the propagation graph; 2) perform probabilistic inference on the factor graph to derive the likely specification.

MERLIN relies on the assumption that *most* paths in the propagation graph are secure. That is, most paths that go from a source to a sink pass through a sanitizer. The assumption that errors are rare has been used before in other specification inference techniques [3, 10]. Further, we assume that the number of sanitizers is small, relative to the number of regular nodes. Indeed, developers typically define a small number of sanitization functions or use ones supplied in libraries, and call them extensively. For instance, the out-of-box specification that comes with CAT.NET summarized in Figure 12 contains only 7 sanitizers.

However, as we show later in this section, applying these assumptions along various paths individually can lead to inconsistencies, since the constraints inferred from different paths can be mutually contradictory. Thus, we need to represent and analyze each path within a constraint system that tolerates uncertainty and contradictions. Therefore, we parameterize each constraint with the probability of its satisfaction. These probabilistic constraints model the relative positions of sources, sinks, and sanitizers in the propagation graph. Our goal is to classify each node as a source, sink,

- A1 For every acyclic path $m_1, m_2, \ldots, m_{k-1}, m_k$, where m_1 is a potential source and m_k is a potential sink, the joint probability of classifying m_1 as a source, m_k as a sink and all of m_2, \ldots, m_{k-1} as regular nodes is *low*.
- B1 For every triple of nodes $\langle m_1, m_2, m_3 \rangle$, where m_1 is a potential source, m_3 is a potential sink, and m_1 and m_3 are connected by a path through m_2 in the propagation graph, the joint probability that m_1 is a source, m_2 is not a sanitizer, and m_3 is a sink is low.
- B2 For every pair of nodes $\langle m_1, m_2 \rangle$ such that both m_1 and m_2 lie on the same path from a potential source to a potential sink, the probability of both m_1 and m_2 being sanitizers is *low*.
- **B3** Each node m is classified as a sanitizer with probability s(m) (see Definition 3 for definition of s).
- **B4** For every pair of nodes $\langle m_1, m_2 \rangle$ such that both m_1 and m_2 are potential sources, and there is a path from m_1 to m_2 the probability that m_1 is a source and m_2 is not a source is high.
- **B5** For every pair of nodes $\langle m_1, m_2 \rangle$ such that both m_1 and m_2 are potential sinks, and there is a path from m_1 to m_2 the probability that m_2 is a sink and m_1 is not a sink is high.

Figure 3. Constraint formulation. Probabilities in italics are parameters of the constraints.

sanitizer, or a regular node, so as to optimize satisfaction of these probabilistic constraints.

2.2 Potential Sources, Sinks and Sanitizers

The goal of specification inference is to classify nodes of the propagation graph into sources, sinks, sanitizers, and regular nodes. Since we are interested in *string-related* vulnerabilities, we first generate a set of potential sources, potential sanitizers, and potential sinks based on method signatures, as defined below:

- Methods that produce strings as output are classified as potential sources.
- Methods that take a string as input, and produce a string as output are classified as potential sanitizers.
- Methods that take a string as input, and do not produce a string as output are classified as potential sinks.

Next, we perform probabilistic inference to infer a subset of potential sources, potential sanitizers, and potential sinks that form the inferred specification.

2.3 Core Constraints

Figure 3 summarizes the constraints that MERLIN uses for probabilistic inference. We describe each of the constraints below referring to Example 2 where appropriate. We also express the number of constraints of each type as a function of N, the number of nodes in the propagation graph.

A1: Path safety. We assume that most paths from a source to a sink pass through at least one sanitizer. For example, we believe that if ReadData1 is a source, and WriteData is a sink, at least one of Prop1 or Cleanse is a sanitizer. This is stated using the set of constraints A1 shown in Figure 3. While constraints A1 model our core beliefs accurately, they are inefficient if used directly: A1 requires one constraint per path, and the number of acyclic paths could be exponential in the number of propagation graph nodes.

B1: Triple safety. In order to abstract the constraint set **A1** with a polynomial number of constraints, we add a safety constraint **B1** for each triple of nodes as shown in Figure 3. The number of **B1** constraints is $O(N^3)$. In Section 5 we prove that the constraints **B1** are a probabilistic abstraction of constraints **A1** under suitable choices of parameters.

2.4 Auxiliary Constraints

In practice, the set of constraints **B1** does not limit the solution space enough. We have found empirically that just using this set of constraints allows too many possibilities, several of which are incorrect classifications. By looking at results over several large benchmarks we have come up with four sets of auxiliary constraints **B2**, **B3**, **B4**, and **B5**, which greatly enhance the precision.

B2: Pairwise Minimization. The set of constraints **B1** allows the solver flexibility to consider multiple sanitizers along a path. In general, we want to minimize the number of sanitizers we infer. Thus, if there are several solutions to the set of constraints **B1**, we want to favor solutions that infer fewer sanitizers, while satisfying **B1**, with higher probability.

For instance, consider the path ReadData1, Prop1, Cleanse, WriteData in Example 2. Suppose ReadData1 is a source and WriteData is a sink. **B1** constrains the triple

so that the probability of Prop1 not being a sanitizer is low; B1 also constrains the triple

such that the probability of Cleanse not being a sanitizer is low. One solution to these constraints is to infer that both Prop1 and Cleanse are sanitizers. In reality, programmers do not add multiple sanitizers on a path and we believe that only one of Prop1 or Cleanse is a sanitizer. Thus, we add a constraint B2 that for each pair of potential sanitizers it is unlikely that both are sanitizers, as shown in Figure 3. The number of B2 constraints is $O(N^2)$.

Need for probabilistic constraints. Note that constraints B1 and B2 can be mutually contradictory, if they are modeled as non-probabilistic boolean constraints. For example, consider the propagation graph of Example 2. With each of the nodes ReadData1, WriteData, Prop1, Cleanse let us associate boolean variables r_1, w, p_1 and c respectively. The interpretation is that r_1 is true iff ReadData1 is source, w is true iff WriteData is a sink, p_1 is true iff Prop1 is a sanitizer, and c is true iff Cleanse is a sanitizer. Then, constraint B1 for the triple (ReadData1, Prop1, WriteData) is given by the boolean formula $r_1 \wedge w \implies p_1$, and the constraint **B1** for the triple $\langle \mathtt{ReadData1}, \mathtt{Cleanse}, \mathtt{WriteData} \rangle$ is given by the formula $r_1 \wedge r_2 \wedge r_3 \wedge r_4 \wedge r_4 \wedge r_5 \wedge r_5 \wedge r_5 \wedge r_6 \wedge r$ $w \implies c$. Constraint **B2** for the pair $\langle Prop1, Cleanse \rangle$ states that both Prop1 and Cleanse cannot be sanitizers, and is given by the formula $\neg(p_1 \land c)$. In addition, suppose we have additional information (say, from a partial specification given by the user) that ReadData1 is indeed a source, and WriteData is a sink. We can conjoin all the above constraints to get the boolean formula:

$$(r_1 \wedge w \implies p_1) \wedge (r_1 \wedge w \implies c) \wedge \neg (p_1 \wedge c) \wedge r_1 \wedge w$$

This formula is unsatisfiable and these constraints are mutually contradictory. Viewing them as probabilistic constraints gives us the flexibility to add such conflicting constraints; the probabilistic inference resolves such conflicts by favoring satisfaction of those constraints with higher probabilities attached to them.

B3: Sanitizer Prioritization. We wish to bias the selection of sanitizers to favor those nodes that have a lot of source-to-sink paths going through them. We formalize this below.

Definition 2. For each node m define weight W(m) to be the total number of paths from sources to sinks that pass through m.

Suppose we know that ReadData1 is a source, ReadData2 is *not* a source, and WriteData is a sink. Then W(Prop1) =W(Cleanse) = 1, since there is only one source-to-sink path that goes through each of them. However, in this case, we believe that Prop1 is more likely to be a sanitizer than Cleanse since all paths going through Prop1 are source-to-sink paths and only some paths going through Cleanse are source-to-sink paths.

Definition 3. For each node m define $W_{total}(m)$ to be the total number of paths in the propagation graph that pass through the node m (this includes both source-to-sink paths, as well as other paths). Let us define s(m) for each node m as follows:

$$s(m) = \frac{W(m)}{W_{total}(m)}$$

We add a constraint B3 that prioritizes each potential sanitizer nbased on its s(n) value, as shown in Figure 3. The number of **B3** constraints is O(N).

B4: Source Wrapper Avoidance. Similar to avoiding inference of multiple sanitizers on a path, we also wish to avoid inferring multiple sources on a path. A prominent issue with inferring sources is the issue of having wrappers, i.e. functions that return the result produced by the source. For instance, if an application defines their own series of wrappers around system APIs, which is not uncommon, there is no need to flag those as sources because that will actually not affect the set of detected vulnerabilities.

In such cases, we want MERLIN to infer the actual source rather than the wrapper function around it. We add a constraint **B4** for each pair of potential sources as shown in Figure 3. The number of **B4** constraints is $O(N^2)$.

B5: Sink Wrapper Avoidance. Wrappers on sinks can be handled similarly, with the variation that in the case of sinks the data actually flows from the wrapper to the sink. We add a constraint B5 for each pair of potential sinks as shown in Figure 3. The number of **B5** constraints is $O(N^2)$.

Given a propagation graph with N nodes, we can generate the constraints **B1** through **B5** in $O(N^3)$ time. Next, we present some background on factor graphs, an approach to efficiently solving probabilistic constraints.

Factor Graph Primer 3.

In the previous section, we have described a set of probabilistic constraints that are generated from an input propagation graph. The conjunction of these constraints can be looked upon as a joint probability distribution over random variables that measure the odds of propagation graph nodes being sources, sanitizers, or sinks.

Let $p(x_1, \ldots, x_N)$ be a joint probability distribution over boolean variables x_1, \ldots, x_N . We are interested in computing the marginal probabilities $p_i(x_i)$ defined as:

$$p_i(x_i) = \sum_{x_1} \cdots \sum_{x_{i-1}} \sum_{x_{i+1}} \cdots \sum_{x_N} p(x_1, \dots, x_N)$$
 (1)

where $x_i \in \{true, false\}$ for $i \in [1, ..., N]$. Since there are an exponential number of terms in Equation 1, a naïve algorithm for computing $p_i(x_i)$ will not work in practice. An abbreviated notation for Equation 1 is

$$p_i(x_i) = \sum_{\substack{\sim \{x_i\}}} p(x_1, \dots, x_N)$$
 (2)

where the sum is over all variables except x_i . The marginal probability for each variable defines the solution that we are interested in computing. Intuitively, these marginals correspond to the likelihood of each boolean variable being equal to true or false.

graphs Factor [35] are graphical models that used for computing marginal probabilities efficiently. These graphs take advantage of their structure in order to speed up the marginal probability

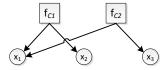


Figure 4. Factor graph for (3).

computation (known as probabilistic inference). There are a wide variety of techniques for performing probabilistic inference on a factor graph and the sum-product algorithm [35] is the most practical algorithm among these.

Let the joint probability distribution $p(x_1, \ldots, x_N)$ be a product of factors as follows:

$$p(x_1, \dots, x_N) = \prod_s f_s(x_s) \tag{3}$$

where x_s is the set of variables involved in the factor f_s . A factor graph is a bipartite graph that represents this factorization. A factor graph has two types of nodes:

- Variable nodes: one node for every variable x_i .
- Function nodes: one node for every function f_s .

Example 3 As an example, consider the following formula

$$\underbrace{(x_1 \vee x_2)}_{C_1} \wedge \underbrace{(x_1 \vee \neg x_3)}_{C_2} \tag{4}$$

Equation 4 can be rewritten as

$$f(x_1, x_2, x_3) = f_{C_1}(x_1, x_2) \wedge f_{C_2}(x_1, x_3)$$
 (5)

where

$$f_{C_1} = \begin{cases} 1 & \text{if } x_1 \lor x_2 = true \\ 0 & \text{otherwise} \end{cases}$$
 (6)

$$f_{C_1} = \begin{cases} 1 & \text{if } x_1 \lor x_2 = true \\ 0 & \text{otherwise} \end{cases}$$

$$f_{C_2} = \begin{cases} 1 & \text{if } x_1 \lor \neg x_3 = true \\ 0 & \text{otherwise} \end{cases}$$

$$(6)$$

The factor graph for this formula is shown in Fig. 4. There are three variable nodes for each variable $x_i, 1 \le i \le 3$ and a function node f_{C_j} for each clause $C_j,\ j\in\{1,2\}$. Equations 6 and 7 can also be defined probabilistically thus al-

lowing for solutions that do not satisfy formula 4; but such solutions are usually set up such that they occur with low probability as shown below:

$$f_{C_1} = \begin{cases} 0.9 & \text{if } x_1 \lor x_2 = true \\ 0.1 & \text{otherwise} \end{cases}$$
 (8)

$$f_{C_2} = \begin{cases} 0.9 & \text{if } x_1 \lor \neg x_3 = true \\ 0.1 & \text{otherwise} \end{cases}$$
 (9)

If we use this interpretation of f_{C_1} and f_{C_2} , then we can interpret formula 5 as a probabilistic constraint.

$$p(x_1, x_2, x_3) = \frac{f_{C_1}(x_1, x_2) \times f_{C_2}(x_1, x_3)}{Z}$$
(10)

where

$$Z = \sum_{x_1, x_2, x_3} (f_{C_1}(x_1, x_2) \times f_{C_2}(x_1, x_3))$$
 (11)

is the normalization constant. The marginal probabilities are defined as

$$p_i(x_i) = \sum_{\substack{\sim \{x_i\}}} p(\vec{x}), \ 1 \le i \le 3$$
 (12)

```
GenFactorGraph
Inputs:
(\dot{G} = \langle V, E \rangle : PropagationGraph),
parameters low_1, low_2, high_1, high_2, high_3, high_4 \in [0..1]
Returns:
a factor graph F for the propagation graph G
1: G' = \mathsf{MakeAcyclic}(G)
2: \langle X_{src}, X_{san}, X_{snk} \rangle = ComputePotentialSrcSanSnk(G)
    \langle Triples, Pairs_{src}, Pairs_{san}, Pairs_{snk} \rangle = ComputePairsAndTriples(G', X_{src}, X_{san}, X_{snk})
4: s = \mathsf{ComputeWAndSValues}(G')
5: for each triple \langle a, b, c \rangle \in Triples do
       Create a factor f_{B1}(x_a,x_b,x_c) in the factor graph
       Let f_{B1}(x_a, x_b, x_c) = x_a \land \neg x_b \land x_c
Let probability \Pr(f_{B1}(x_a, x_b, x_c) = true) = low_1
 7:
9: end for
10: for each pair \langle b_1, b_2 \rangle \in Pairs_{san} do
       Create a factor f_{B2}(x_{b_1}, x_{b_2}) in the factor graph
        Let f_{B2}(x_{b_1}, x_{b_2}) = x_{b_1} \wedge x_{b_2}
       Let probability \Pr[f_{B2}(x_{b_1}, x_{b_2})] = true = low_2
13:
14: end for
15: for each n \in X_{san} do
16:
        Create a factor f_{B3}(x_n) in the factor graph
17:
        Let f_{B3}(x_n) = x_n
18:
        Let Pr(f_{B3}(x_n) = true) = s(n)
19: end for
20: for each pair \langle x_{a_1}, x_{a_2} \rangle \in \mathit{Pairs}_{\mathit{src}} do
21: Create a factor f_{B4}(x_{a_1},x_{a_2}) in the factor graph
22.
        Let f_{B4}(x_{a_1}, x_{a_2}) = x_{a_1} \land \neg x_{a_2}
23:
        Let probability \Pr(f_{B4}(x_{a_1}, x_{a_2}) = true) = high_3
24: end for
25: for each pair \langle x_{c_1}, x_{c_2} \rangle \in \mathit{Pairs}_{\mathit{snk}} do
       Create a factor f_{B5}(x_{c_1}, x_{c_2}) in the factor graph
        Let f_{B5}(x_{c_1}, x_{c_2}) = \neg x_{c_1} \wedge x_{c_2}
        Let probability \Pr(f_{B5}(x_{c_1}, x_{c_2}) = true) = high_4
28:
```

Figure 5. Generating a factor graph from a propagation graph.

Here, $p_i(x_i = true)$ denotes the fraction of solutions where the variable x_i has value true. These marginal probabilities can be used to compute a solution to the SAT instance in Equation 4 as follows: (1) choose a variable x_i with the highest marginal probability $p_i(x_i)$ and set $x_i = true$, if $p_i(x_i)$ is greater than a threshold value, otherwise, set $x_i = false$. (2) recompute the marginal probabilities and repeat Step (1) until all variables have been assigned (this is a satisfying assignment with high probability). Iterative message passing algorithms [12, 35] on factor graphs perform Steps (1) and (2) as well as compute marginal probabilities efficiently. \Box

Constructing the Factor Graph

29: end for

Given a propagation graph G, we describe how to build a factor graph F to represent the constraints B1 through B5 associated with G. Figure 5 shows the algorithm GenFactorGraph that we use to generate the factor graph from the propagation graph. The construction of the factor graph proceeds as follows. First, in line 1, the procedure MakeAcyclic converts the input propagation graph into a DAG G', by doing a breadth first search, and deleting edges that close cycles. Next, in line 2, the procedure ComputePotentialSrcSanSnk computes the sets of potential sources, potential sanitizers, and potential sinks, and stores the results in X_{src} , X_{san} , and X_{snk} , respectively. On line 3, procedure ComputePairsAndTriples computes four sets defined in Figure 7.

These sets can be computed by first doing a topological sort of G^{\prime} (the acyclic graph), making one pass over the graph in topological order, and recording for each potential sanitizer the set of potential sources and potential sinks that can be reached from that node. Potential sources, sanitizers, and sinks are determined by analyzing type signatures of each method, as described in Section 2.2.

```
Precondition:
Inputs:
Acyclic propagation graph G, sets of nodes X_{src}, X_{san}, X_{snk} representing potential
sources, potential sanitizers and potential sinks respectively
W(n) and s(n) for each potential sanitizer n in G
 1: for each potential source n \in X_{src} do
      F(n) := \text{initial probability of } n \text{ being a source node}
3:
       F_{total}(n) := 1
4: end for
5: for each potential sanitizer n \in X_{san} in topological order do
      F(n) := 0
       F_{total}(n) := 0
      for each m \in V such that (m, n) \in E do
         F(n) := F(n) + F(m)
10:
         F_{total}(n) := F_{total}(n) + F_{total}(m)
       end for
11:
12: end for
13: for each potential sink n \in X_{snk} do
       B(n) := \text{initial probability of } n \text{ being a sink node}
14:
15:
       B_{total}(n) := 1
16: end for
17: for each potential sanitizer n \in X_{san} in reverse topological order do
18:
       B(n) := 0
19:
       B_{total}(n) := 0
20:
       for each m \in V such that (n, m) \in E do
21:
          B(n) := B(n) + B(m)
          B_{total}(n) := B_{total}(n) + B_{total}(m)
```

ComputeWAndSValues(G:Propagation Graph, X_{src} , X_{san} , X_{snk} : Set of Nodes)

Figure 6. Computing W(n) and s(n).

These sets can be computed in $O(N^3)$ time, where N is the number of nodes in the propagation graph.

Next in line 4, the function ComputeWAndSValues is invoked to compute W(n) and s(n) for every potential sanitizer n. The function ComputeWAndSValues is described in Figure 6. In lines 5–9, the algorithm creates a factor node for the constraints **B1**. In lines 10–14, the algorithm iterates through all pairs $\langle b_1, b_2 \rangle$ of potential sanitizers (that is, actual sanitizers as well as regular nodes) such that there is a path in the propagation graph from b_1 to b_2 and adds factors for constraints **B2**. In lines 15–19, the algorithm iterates through all potential sanitizers and adds factors for constraints **B3**. In lines 20–24, the algorithm iterates through all pairs $\langle a_1, a_2 \rangle$ of potential sources such that there is a path in the propagation graph from a_1 to a_2 and adds factors for constraints **B4**. Similarly, in lines 25–29, the algorithm iterates through all pairs $\langle c_1, c_2 \rangle$ of potential sinks such that there is a path from c_1 to c_2 and adds factors for constraints B5.

4.1 Computing s() and W()

23:

26:

24: end for

28: end for

29: return s

25: for each potential sanitizer $n \in X_{san}$ do

 $W(n) \coloneqq F(n) * B(n)$ 27: $s(n) := \frac{W(n)}{F_{total}(n) * B_{total}(n)}$

Recall values s() and W() defined in Section 2.4. Figure 6 describes ComputeWAndSValues, which computes s(n) for each potential sanitizer node, given input probabilities for each potential source and each potential sink.

The value s(n) for each potential sanitizer n is the ratio of the sum of weighted source-sink paths that go through n and the total number of paths that go through n. The algorithm computes W(n)and s(n) by computing four numbers F(n), $F_{total}(n)$, B(n), and $B_{total}(n)$.

F(n) denotes the total number of sources that can reach n, and $F_{total}(n)$ denotes the total number of paths that can reach n. B(n) denotes the total number of sinks that can be reached from

SET	DEFINITION
Triples	$\bigcup_{p \in paths(G')} \{ \langle x_{src}, x_{san}, x_{snk} \rangle \mid x_{src} \in X_{src}, x_{san} \in X_{san}, x_{snk} \in X_{snk}, x_{src} \text{ is connected to } x_{snk} \text{ via } x_{san} \text{ in } p \}$
$Pairs_{src}$	$\bigcup_{p \in paths(G')} \{ \langle x_{src}, x'_{src} \rangle \qquad \ x_{src} \in X_{src}, x'_{src} \in X_{src}, x_{src} \text{ is connected to } x'_{src} \text{ in } p \}$
$Pairs_{san}$	$\bigcup_{p \in paths(G')} \{ \langle x_{san}, x'_{san} \rangle \qquad \ x_{san} \in X_{san}, x'_{san} \in X_{san}, x_{san} \text{ is connected to } x'_{san} \text{ in } p \}$
$Pairs_{snk}$	$\bigcup_{p \in paths(G')} \{ \langle x_{snk}, x_{snk}' \rangle \qquad \mid x_{snk} \in X_{snk}, x_{snk}' \in X_{snk}, x_{snk} \text{ is connected to } x_{snk}' \text{ in } p \}$

Figure 7. Set definitions for algorithm in Figure 5.

```
\mathsf{Path}(G = \langle V, E \rangle)
Returns:
Mapping m from V to the set \{0, 1\}
1: for all paths p=s,\ldots,n from potential sources to sinks in G do 2: assume( m(p)\not\in 10^*1)\oplus_{c_p} assume( m(p)\in 10^*1)
3: end for
Post expectation: [\forall \text{ paths } p \text{ in } G, m(p) \not\in 10^*1].
                                  Figure 9. Algorithm Path
```

n. Finally, $B_{total}(n)$ denotes the total number of paths that can be reached from n.

For each potential source n, we set F(n) to an initial value in line 2 (in our implementation, we picked an initial value of 0.5), and we set $F_{total}(n)$ to 1 in line 3. For each potential sink, we set B(n) to some initial value in line 14 (in our implementation, we picked this initial value to be 0.5), and we set $B_{total}(n)$ to 1 in line 15.

Since the graph G' is a DAG, F(n) and $F_{total}(n)$ can be computed by traversing potential sanitizers in topological sorted order, and B(n) and $B_{total}(n)$ can be computed by traversing potential sanitizers in reverse topological order. The computation of F(n) and $F_{total}(n)$ in forward topological order is done in lines 5–12 and the computation of B(n) and $B_{total}(n)$ in reverse topological order is done in lines 17–24. Once F(n) and B(n) are computed, W(n) is set to $F(n) \times B(n)$ and s(n) is set to

$$\frac{W(n)}{F_{total}(n) \times B_{total}(n)} = \frac{W(n)}{W_{total}(n)}$$

as shown in line 26.

Parameter tuning. The parameters low_1 , low_2 , $high_1$, $high_2$, $high_3$, and $high_4$ all need to be instantiated with any values between 0.0 and 1.0. In Section 5 we show how to compute parameter values for low_1 associated with the constraints **B1** from the parameter values for the constraints A1. We have experimented with varying the values of high1, high2, high3 and high4 from 0.8 to 0.95, and the low_1 , low_2 , values from 0.05 to 0.2 in increments as small as .01. Fortunately, our inference is quite robust: these parameter variations do not significantly affect the quality of results produced by the inference in the applications we have tried.

Example 4 Figure 8 shows the factor graph obtained by applying algorithm FactorGraph to the propagation graph in Figure 2. The marginal probabilities for all variable nodes are computed by probabilistic inference on the factor graph and these are used to classify sources, sanitizers, and sinks in the propagation graph. \Box

5. **Relationship between Triples and Paths**

In this section, we give a formal relationship between the exponential number of constraints A1 and the cubic number of constraints

```
\mathsf{Triple}(G = \langle V, E \rangle)
Returns
Mapping m from V to the set \{0, 1\}
 1: for all triples t = \langle s, w, n \rangle such that s is a potential source, n is a potential sink
    and w lies on some path from s to n in G do
 2: assume( m(\langle s, w, n \rangle) \neq 101) \oplus_{c_t} assume( m(\langle s, w, n \rangle) = 101)
3: end for
Post expectation: [\forall \text{ paths } p \text{ in } G, m(p) \notin 10^*1].
```

Figure 10. Algorithm Triple

B1 in Section 2. We use the theory of probabilistic abstraction and refinement developed by McIver and Morgan [19, 20] to derive appropriate bounds on probabilities associated with constraints A1 and **B1** so that **B1** is a probabilistic abstraction of the specification A1 (or, equivalently, A1 is a probabilistic refinement of B1). We first introduce some terminology and basic concepts from [20].

Probabilistic refinement primer. Non-probabilistic programs can be reasoned with assertions in the style of Floyd and Hoare [7]. The following formula in Hoare logic:

$$\{Pre\} \text{ Prog } \{Post\}$$

is valid if for every state σ satisfying the assertion Pre, if the program Prog is started at σ , then the resulting state σ' satisfies the assertion Post. We assume Prog always terminates, and thus we do not distinguish between partial and total correctness.

McIver and Morgan extend such reasoning to probabilistic programs [19, 20]. In order to reason about probabilistic programs, they generalize assertions to expectations. An expectation is a function that maps each state to a positive real number. If Prog is a probabilistic program, and Pre_E and $Post_E$ are expectations, then the probabilistic Hoare-triple

$$\{Pre_E\} \text{ Prog } \{Post_E\}$$

is interpreted to mean the following: If the program Prog is started with an initial expectation Pre_E , then it results in the expectation $Post_E$ after execution.

Assertions are ordered by implication ordering. Expectations are ordered by the partial order \Rightarrow . Given two expectations A_E and B_E , we say that $A_E \Rightarrow B_E$ holds if for all states σ , we have that $A_E(\sigma) < B_E(\sigma)$. Given an assertion A the expectation [A] is defined to map every state σ to 1 if σ satisfies A and to 0 otherwise.

Suppose $A_E \Rightarrow B_E$. Consider a sampler that samples states using the expectations as a probability measure. Then, for any threshold t and state σ , if $A_E(\sigma) > t$, then it is the case that $B_E(\sigma) > t$. In other words, for any sampler with any threshold t, sampling over A_E results in a subset of states than those obtained by sampling over B_E .

Traditional axiomatic proofs are done using weakest preconditions. The weakest precondition operator is denoted by WP. By

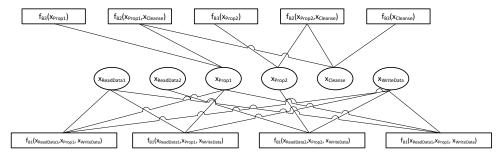


Figure 8. Factor graph for the propagation graph in Example 2.

definition, for any program Prog and assertion A, we have that WP(Prog, A) to be the weakest assertion B (weakest is defined with respect to the implication ordering between assertions) such that the Hoare triple $\{B\}$ Prog $\{A\}$ holds.

McIver and Morgan extend weakest preconditions to expectations, and define for an expectation A_E , and a probabilistic program Prog, WP(Prog, A_E) is the weakest expectation B_E (weakest is defined with respect to the ordering \Rightarrow between expectations) such that the probabilistic Hoare triple $\{B_E\}$ Prog $\{A_E\}$ holds. Given two probabilistic programs Spec and Impl with respect to a post expectation $Post_E$, we say that Impl refines Spec if WP(Spec, $Post_E$) \Rightarrow WP(Impl, $Post_E$).

Refinement between constraint systems. We now model constraints A1 and B1 from Section 2 as probabilistic programs with an appropriate post expectation, and derive relationships between the parameters of A1 and B1 such that A1 refines B1.

Consider any directed acyclic graph $G = \langle V, E \rangle$, where $E \subseteq V \times V$. In this simple setting, nodes with in-degree 0 are potential sources, nodes with out-degree 0 are potential sinks, and other nodes (internal nodes with both in-degree and out-degree greater than 0) are potential sanitizers. We want to classify every node in V with a boolean value 0 or 1. That is, we want a mapping $m:V \to \{0,1\}$, with the interpretation that for a potential source $s \in V$, m(s)=1 means that s is classified as a source, and that for a potential sink $n \in V$, m(n)=1 means that n is classified as a sink, and that for a potential sanitizer $w \in V$, m(w)=1 means that w is classified as a sanitizer. We extend the mapping m to operate on paths (triples) over G by applying m to every vertex along the path (triple).

We want mappings m that satisfy the constraint that for any path $p=s,w_1,w_2,\ldots,w_m,n$ that starts at a potential source s and ends in a potential sink, the string $m(p) \not\in 10^*1$, where 10^*1 is the language of strings that begin and end with 1 and have a sequence of 0's of arbitrary length in between.

The constraint set A1 from Section 2 is equivalent in this setting to the probabilistic program Path given in Figure 9, and the constraint set B1 from Section 2 is equivalent in this setting to the probabilistic program Triple given in Figure 10. The statement assume(e) is a no-op if e holds and silently stops execution if e does not hold. The probabilistic statement $S_1 \oplus_q S_2$ executes statement S_1 with probability q and statement S_2 with probability 1-q. Note that both programs Path and Triple have the same post expectation $[\forall \text{ paths } p \text{ in } G, m(p) \not\in 10^*1]$. Further, note that both programs are parameterized. The Path program has a parameter c_p associated with each path p in G, and the Triple program has a parameter c_t associated with each triple t in G.

The following theorem states that the probabilistic program Path refines program Triple under appropriate choices of probabilities as parameters. Furthermore, given a program Path with arbitrary values for the parameters c_p for each path p, it is possible to

choose parameter values c_t for each triple t in the program Triple such that Path refines Triple.

Theorem. Consider any directed acyclic graph $G = \langle V, E \rangle$ and probabilistic programs Path (Figure 9) and Triple (Figure 10) with stated post expectations. Let the program Path have a parameter c_p for each path p. For any such valuations to the c_p 's there exist parameter values for the Triple program, namely a parameter c_t for each triple t such that the program Path refines the program Triple with respect to the post expectation $Post_E = [\forall \text{ paths } p \text{ in } G, m(p) \not\in 10^*1].$

Proof: Consider any triple $t = \langle s, w, n \rangle$. Choose the parameter c_t for the triple t to be equal to the product of the parameters c_p of all paths p in G that start at s, end at n and go through w. That is,

$$c_t = \prod_p c_p \tag{13}$$

such that t is a subsequence of p.

To show that Path refines Triple with respect to the post expectation $Post_E$ stated in the theorem, we need to show that $\mathsf{WP}(\mathsf{Triple}, Post_E) \Rightarrow \mathsf{WP}(\mathsf{Path}, Post_E)$. That is, for each state σ , we need to show that $\mathsf{WP}(\mathsf{Triple}, Post_E)(\sigma) \leq \mathsf{WP}(\mathsf{Path}, Post_E)(\sigma)$.

Note that $\operatorname{WP}(\operatorname{assume}(e),[A]) = [e \wedge A]$, and $\operatorname{WP}(S_1 \oplus_q S_2,[A]) = q \times \operatorname{WP}(S_1,[A]) + (1-q) \times \operatorname{WP}(S_2,[A])$ [20]. Using these two rules, we can compute $\operatorname{WP}(\operatorname{Triple},Post_E)$ and $\operatorname{WP}(\operatorname{Path},Post_E)$ as an expression tree which is a sum of product of expressions, where each product corresponds to a combination of probabilistic choices made in the program.

First, consider any state σ that does not satisfy $Post_E$. For this state, $\mathsf{WP}(\mathsf{Triple}, Post_E)(\sigma) = \mathsf{WP}(\mathsf{Path}, Post_E)(\sigma) = 0$, and the theorem follows trivially. Next, consider a state ω that satisfies $Post_E$. In this case, $\mathsf{WP}(\mathsf{Path}, Post_E)(\omega)$ is the product of probabilities c_p for each path p in G.

Also, in this case WP(Triple, $Post_E)(\omega)$ is the product of two quantities $X(\omega)$ and $Y(\omega)$, where $X(\omega)$ is equal to the product of probabilities c_t for each triple $t = \langle s, w, n \rangle$ such that $m(\langle s, w, n \rangle) \neq 101$, and $Y(\omega)$ is equal to the product of probabilities $(1 - c_{t'})$ for each triple $t' = \langle s', w', n' \rangle$ such that $m(\langle s', w', n' \rangle) = 101$. Since c_t 's have been carefully chosen according to Equation 13 and $Y(\omega) \in [0, 1]$, it follows that $X(\omega)$ is less than or equal to the product of the probabilities c_p for each path p. Therefore, it is indeed the case that for each state ω , WP(Triple, $Post_E)(\omega) \leq WP(Path, <math>Post_E)(\omega)$.

Any solver for a probabilistic constraint system C with post expectation $Post_E$ chooses states σ such that $\mathsf{WP}(C,Post_E)(\sigma)$ is greater than some threshold t. Since we have proved that Path refines Triple, we know that every solution state for the Triple system, is also a solution state for the Path system. Thus, the set of states that are chosen by solver for the Triple system is contained in

Benchmark	DLLs	DLL size (kilobytes)	LOC
Alias Management Tool	3	65	10,812
Chat Application	3	543	6,783
Bicycle Club App	3	62	14,529
Software Catalog	15	118	11,941
Sporting Field Management Tool	3	290	15,803
Commitment Management Tool	7	369	25,602
New Hire Tool	11	565	5,595
Expense Report Approval Tool	4	421	78,914
Relationship Management	5	3,345	1,810,585
Customer Support Portal	14	2,447	66,385

Figure 11. Benchmark application sizes.

Туре	Count	Revisions
Sources	27	16
Sinks	77	8
Sanitizers	7	2

Figure 12. Statistics for the out-of-the box specification that comes with CAT.NET.

the set of states that are chosen by the solver for the Path system. This has the desirable property that the Triple system will not introduce more false positives than the Path system.

Note that the Path system itself can result in false positives, since it requires at least one sanitizer on each source-sink path, and does not require minimization of sanitizers. In order to remove false positives due to redundant sanitizers, we add the constraints **B2** and **B3** to the Triple system. Further, the path system does not distinguish wrappers of sources or sinks, so we add additional constraints **B4** and **B5** to avoid classifying these wrappers as sources or sinks. Using all these extra constraints, we find that the Triple system performs very well on several large benchmarks and infers specifications with very few false positives. We describe these results in the next section.

6. Experimental Evaluation

CAT.NET, a publicly available state-of-the-art static analysis tool for Web application is the platform for our experiments [21]. MER-LIN is implemented as an add-on on top of CAT.NET, using IN-FER.NET, a library [22] that provides an interface to probabilistic inference algorithms. This section presents the results of evaluating MERLIN on 10 large .NET Web applications. All these benchmarks are security-critical enterprise line-of-business applications currently in production written in C# on top of ASP.NET. They are also subject of periodic security audits.

	(G		F
Benchmark	Nodes	Edges	Vars	Nodes
Alias Management Tool	59	1,209	3	3
Chat Application	156	187	25	33
Bicycle Club App	176	246	70	317
Software Catalog	190	455	73	484
Sporting Field Management Tool	268	320	50	50
Commitment Management Tool	356	563	107	1,781
New Hire Tool	502	1,101	116	1,917
Expense Report Approval Tool	811	1,753	252	2,592
Relationship Management	3,639	22,188	874	391,221
Customer Support Portal	3,881	11,196	942	181,943

Figure 13. Size statistics for the propagation graph ${\cal G}$ and factor graph ${\cal F}$ used by MERLIN.

6.1 Experimental Setup

Figure 11 summarizes information about our benchmarks. As we discovered, not all code contained within the application source tree is actually deployed to the Web server. Most of the time, the number and size of deployed DLLs primarily consisting of .NET bytecode is a good measure of the application size, as shown in columns 2–3. Note that in a several cases, libraries supplied in the form of DLLs without the source code constitute the biggest part of an application. Finally, to provide another measure of the application size, column 4 shows the traditional line-of-code metric for *all* the code within the application.

To put our results on specification discovery in perspective, Figure 12 provides information about the out-of-the box specification for CAT.NET, the static analysis tool that we used for our experiments [21]. The second column shows the number of specifications for each specification type. The last column shows the number of revisions each portion of the specification has gone through, as extracted from the code revision repository. We have manually examined the revisions to only count substantial ones (i.e. just adding comments or changing whitespace was disregarded). It is clear from the table that even arriving at the default specification for CAT.NET, as incomplete as it is, took a pretty significant number of source revisions. We found that most commonly revised specification correspond to most commonly found vulnerabilities. In particular, specifications for SQL injection and cross-site scripting attacks have been revised by far the most. Moreover, after all these revisions, the ultimate initial specification is also fairly large, consisting of a total of 111 methods.

To provide a metric for the scale of the benchmarks relevant for CAT.NET and MERLIN analyses, Figure 13 provides statistics on the sizes of the propagation graph G computed by MERLIN, and the factor graph F constructed in the process of constraint generation. We sort our benchmarks by the number of nodes in G. With propagation graphs containing thousands of nodes, it is not surprising that we had to develop a polynomial approximation in order for MERLIN to scale, as Section 5 describes.

6.2 Merlin Findings

Figure 14 provides information about the specifications discovered by MERLIN. Columns 2-16 provide information about how many correct and false positive items in each specification category has been found. Note that in addition to "good" and "bad" specifications, as indicated by $\sqrt{\text{and } X}$, we also have a "maybe" column denoted by ?. This is because often what constitutes a good specification is open to interpretation. Even in consultations with CAT.NET developers we found many cases where the classification of a particular piece of the specification is not clear-cut. The column labeled **Rate** gives the false positive rate for MERLIN: the percentage of "bad" specifications that were inferred. Overall, MERLIN infers 381 specifications, out of which 167 are confirmed and 127 more are potential specifications. The MERLIN false positive rate, looking at the discovered specifications is 22%, computed as (7+31+49)/381. This is decidedly better than the average state of the art false positive rate of over 90% [5]. The area in which MERLIN does the worst is identifying sanitizers (with a 38% false positive rate). This is because despite the extra constraints described in Section 2.4, MERLIN still flags some polymorphic functions as sanitizers. An example of this is the method NameValueCollection.get_Item in the standard class library. Depending on what is stored in the collection, either the return result will be tainted or not. However, this function clearly does not untaint its argument and so is not a good sanitizer.

Figure 15 summarizes information about the security vulner-abilities we find based on both the initial and the post-MERLIN specifications. For the purpose of finding vulnerabilities, the post-

	Sources				SANITIZERS				SINKS						
Benchmark	All	✓	?	Х	Rate	All	✓	?	Х	Rate	All	✓	?	X	Rate
Alias Management Tool	0	0	0	0	N/A	0	0	0	0	N/A	0	0	0	0	N/A
Chat Application	1	1	0	0	0%	0	0	0	0	N/A	2	2	0	0	0%
Bicycle Club App	11	11	0	0	0%	3	2	0	1	33%	7	4	0	3	42%
Software Catalog	1	1	0	0	0%	8	3	0	5	62%	6	3	2	1	16%
Sporting Field Management Tool	0	0	0	0	N/A	0	0	0	0	N/A	1	0	1	0	0%
Commitment Management Tool	20	19	0	1	5%	9	1	2	6	66%	11	8	1	2	18%
New Hire Tool	3	3	0	0	0%	1	1	0	0	0%	17	14	0	3	17%
Expense Report Approval Tool	8	8	0	0	0%	20	2	13	5	25%	20	14	0	6	30%
Relationship Management	44	3	36	5	11%	1	0	0	1	100%	4	0	3	1	25%
Customer Support Portal	26	21	4	1	3%	39	16	10	13	33%	118	30	55	33	27%
Total	114	67	40	7	6%	81	25	25	31	38%	186	75	62	49	26%

Figure 14. New specifications discovered with MERLIN.

	BEFORE				AFTER				
Benchmark	All	✓	?	Х	All	✓	?	Х	-
Alias Management Tool	2	2	0	0	2	2	0	0	0
Chat Application	0	0	0	0	1	1	0	0	0
Bicycle Club App	0	0	0	0	4	3	1	0	0
Software Catalog	14	8	0	6	8	8	0	0	6
Sporting Field Management	0	0	0	0	0	0	0	0	0
Commitment Management Tool	1	1	0	0	22	16	3	3	0
New Hire Tool	4	4	0	0	3	3	0	0	1
Expense Report Approval Tool	0	0	0	0	2	2	0	0	0
Relationship Management	9	6	3	0	10	10	0	0	3
Customer Support Portal	59	19	3	37	290	277	13	0	3
Total	89	40	6	43	342	322	17	3	13

Figure 15. Vulnerabilities before and after MERLIN.

MERLIN specifications we used are the "good" specifications denoted by the \checkmark columns in Figure 14. Columns 2–10 in Figure 15 show the number of vulnerabilities based on the original specification and the number of newly found vulnerabilities. Just like with specifications, we break down vulnerabilities into "good", "maybe", and "bad" categories denoted by \checkmark , ?, and \varkappa . The very last column reports 13 former false positives *eliminated* with the MERLIN specification because of newly discovered sanitizers.

As with many other static analysis tools, false positives is one of the primary complaints about CAT.NET in practice. As can be seen from Figure 15 (the column marked with "—"), MERLIN helps reduce the false positive rate from 48% to 33% (the latter computed as (43-13)/89). Furthermore, if we take into account all the 322 new (and confirmed) vulnerabilities into account, the false positive rate drops to 1% (computed as 3/342).

Example 5 Function CreateQueryLink in Figure 16 is taken from the *Software Catalog* benchmark². The return result of this function is passed into a known cross-site redirection sink not shown here for brevity.

- The paths that go through request.Url.AbsolutePath and request.QueryString on lines 6 and 15 are correctly identified as new, not previously flagged vulnerabilities.
- CAT.NET flags the path that passes through function QueryStringParser.Parse on line 18 as a vulnerability. However, with MERLIN, AntiXss.UrlEncode is correctly determined to be a sanitizer, eliminating this false positive. With MERLIN, we eliminate all 6 false positives in this benchmark.

```
public static string CreateQueryLink(
         HttpRequest request, string key, string value,
 3
         List<string> keysToOmit, bool ignoreKey)
 4
 5
       StringBuilder builder = new StringBuilder(
 6
7
8
         request.Url.AbsolutePath):
       if (keysToOmit == null) {
           keysToOmit = new List<string>();
 9
10
       builder.Append("?");
11
12
       for (int i = 0; i < request.QueryString.Count; i++) {</pre>
           if ((request.QueryString.GetKey(i) != key) &&
13
14
              !keysToOmit.Contains(request.QueryString.GetKey(i)))
15
                builder.Append(request.QueryString.GetKey(i));
16
                builder.Append("=");
17
                builder.Append(AntiXss.UrlEncode(
18
                  QueryStringParser.Parse(
19
20
21
22
23
24
25
                    request.QueryString.GetKey(i)));
                builder.Append("&");
           }
       if (!ignoreKey) {
            builder.Append(key);
            builder.Append("=");
26
           builder.Append(AntiXss.UrlEncode(value));
27
28
       return builder.ToString().TrimEnd(new char[] { '&' });
29
```

Figure 16. Function CreateQueryLink for Example 5.

This short function illustrates many tricky issues with explicit information flow analyses as well as the danger of unrestricted manipulation of tainted data as strings. \Box

Note that while we start with the CAT.NET specification characterized in Figure 12, MERLIN can even infer specification entirely *without* an initial specification purely based on the structure of the propagation graph.

Example 6 Consider a short program fragment written in C# consisting of two event handlers shown in Figure 17. When run

```
protected void TextChanged(object sender, EventArgs e) {
 2
         string str = Request.QueryString["name"];
3
         string str2 = HttpUtility.HtmlEncode(str);
4
5
6
7
         Response.Write(str2);
     protected void ButtonClicked(object sender, EventArgs e) {
8
         string str = Request.UrlReferrer.AbsolutePath;
9
         string str2 = HttpUtility.UrlEncode(str);
10
         Response.Redirect(str2);
    }
11
```

Figure 17. Program for Example 6.

²CAT.NET addresses explicit information flow only and does not flag the fact that there is a control dependency on line 13 because tainted value request.QueryString is used within a conditional.

```
Sources
  string System.Web.HttpUtility+UrlDecoder.Getstring()
Sanitizers (8):
   string System.Web.HttpUtility.HtmlEncode(string)
  string System.Web.HttpUtility.UrlEncodeSpaces(string)
  string System.Web.HttpServerUtility.UrlDecode(string)
  string System.Web.HttpUtility.UrlEncode(string, Encoding)
  string System.Web.HttpUtility.UrlEncode(string)
  string System.Web.HttpServerUtility.UrlEncode(string)
   string System.Web.HttpUtility.UrlDecodestringFrom..
   string System.Web.HttpUtility.UrlDecode(string, Encoding)
Sinks
   void System.Web.HttpResponse.WriteFile(string)
   void System.Web.HttpRequest.set QuerystringText(string)
   void System.IO.TextWriter.Write(string)
   void System.Web.HttpResponse.Redirect(string)
```

Figure 18. Specification inferred for Example 6.

	CAT.NET	MERLIN		Total
Benchmark	P	P G F		time
Alias Management Tool	2.64	4.59	2.63	9.86
Chat Application	4.61	.81	2.67	8.09
Bicycle Club App	2.81	.53	2.72	6.06
Software Catalog	3.94	1.02	2.73	7.69
Sporting Field Management Tool	5.97	2.22	2.69	10.88
Commitment Management Tool	6.41	18.84	2.91	28.16
New Hire Tool	7.84	2.98	3.44	14.27
Expense Report Approval Tool	7.27	3.59	3.05	13.91
Relationship Management	55.38	87.63	66.45	209.45
Customer Support Portal	89.75	29.75	31.55	151.05

Figure 19. Static analysis and specification inference running time, in seconds.

with *no intial specification at all*, MERLIN is able to infer a small, but absolutely correct specification consisting of 13 elements, as shown in Figure 18. Starting with even a small specification such as the one above, MERLIN is able to successfully infer increasingly larger specifications that fill many gaps in the original CAT.NET specification. \Box

6.3 Running Times

Finally, Figure 19 provides information about running time of the various MERLIN components, measured in seconds. Columns 2–4 show the CAT.NET running time, the time to build the propagation graph, and the inference time. The experiments were conducted on a 3 GHz Pentium Dual Core Windows XP SP2 machine equipped with 4 GB of memory. Overall, in part due to the approximation described in Section 5, our analysis scales quite well, with none of the benchmarks taking over four minutes to analyze. Given that CAT.NET is generally run once a day or less frequently, these running times are more than acceptable.

7. Related Work

Related work falls into the broad categories of securing Web applications and specification mining .

7.1 Securing Web Applications

There has been much interest in static and runtime protection techniques to improve the security of Web applications. Static analysis allows the developer to avoid issues such as cross-site scripting before the application goes into operation. Runtime analysis allows exploit prevention and recovery during the operation of an application. The WebSSARI project pioneered this line of research [8], by

combining static and dynamic analysis for PHP programs. Several projects that came after WebSSARI improve on the quality of static analysis for PHP [9, 33].

The Griffin project proposes scalable and precise static and runtime analysis techniques for finding security vulnerabilities in large Java applications [15, 18]. Several other runtime systems for taint tracking have been proposed as well, including Haldar *et al.* [6] and Chandra *et al.* [1] for Java, Pietraszek *et al.* [25], and Nguyen-Tuong *et al.* for PHP [23]. Several commercial tools have been built to detect information flow vulnerabilities in programs [4, 24]. All these tools without exception require a specification of information flow. Our work infers such specifications.

7.2 Mining Specifications

A number of projects have addressed inferring specifications outside the context of security. For a general overview of specification mining techniques, the reader is referred to Perracotta [34], DynaMine [16], and Weimer *et al.* [31]. In particular, Engler *et al.* [3] infer specifications from code by seeking rules that involve action pairs: malloc paired with free, lock paired with unlock, etc. Li and Zhou [13] and Livshits and Zimmerman [16] look at more general patterns involving action pairs by combining data mining techniques as well as sophisticated pointer analyses. Whaley *et al.* [32] considers inference of interface specifications for Java method calls using static analysis. Jagannathan *et al.* [26] use data mining techniques for inference of method preconditions in complex software systems. The preconditions might incorporate data-flow as well as control-flow properties.

Kremenek *et al.* [10] use probabilistic inference to classify functions that allocate and deallocate resources in programs. While similar in spirit to our work, inference of information flow specifications appears to be a more complex problem than inference of allocation and deallocation routines in C code in part because there are more classes classifications — sources, sinks, and sanitizers at play. Furthermore, the wrapper avoidance and sanitizer minimization constraints do not have direct analogs in the allocator-deallocator inference. Unlike Kremenek *et al.* [10] we use the theory of probabilistic refinement to *formally characterize* the triple approximation we have implemented for the purposes of scaling.

8. Conclusions

The growing importance of explicit information flow is evidenced by the abundance of analysis tools for information flow tracking and violation detection at the level of the language, runtime, operating system, and hardware [1, 2, 6, 8–11, 15, 17, 18, 23, 28, 29, 33, 36]. Ultimately, all these approaches require specifications.

In this paper we have presented MERLIN, a novel algorithm that infers explicit information flow specifications from programs. MERLIN derives a system of probabilistic constraints based on interprocedural data flow in the program, and computes specifications using probabilistic inference.

In order to scale to large programs, we approximate an exponential number of probabilistic constraints by a cubic number of triple constraints, showing that the path-based constraint system is a refinement of the triple-based constraint system. This ensures that, for any given threshold, every solution admitted by the approximated triple system is also admitted by the path system (for the same threshold). Though this connection gives formal grounding to our approximation, it does not say anything about the precision of the results that can be obtained; such an assessment is obtained empirically by evaluating the quality of the specification inferred for large applications, the number of new vulnerabilities discovered, and the number of false positives removed. Based on our observations about large Web applications, we added extra constraints to

the triple system (constraints **B2**, **B3**, **B4**, and **B5** in Figure 3) to enhance the quality of the results.

With these extra constraints, our empirical results convincingly demonstrate that our model indeed achieves good precision. In our experiments with 10 large Web applications written in .NET, MER-LIN finds a total of 167 new confirmed specifications, which result in a total of 322 newly discovered vulnerabilities across the 10 benchmarks. Equally importantly, MERLIN-inferred specifications also result in 13 false positives being removed. As a result of new findings and eliminating false positives, the *final* false positive rate for CAT.NET *after* MERLIN in our experiments drops to about 1%.

Acknowledgments

We thank Carroll Morgan for explaining his insights about abstraction and refinement between probabilistic systems. We want to thank Ted Kremenek, G. Ramalingam, Kapil Vaswani, and Westley Weimer for their insightful comments on earlier drafts. We are indebted to Mark Curphey, Hassan Khan, Don Willits, and others behind CAT.NET for their unwavering assistance throughout the project. We also thank John Winn for help with using INFER.NET.

References

- D. Chandra and M. Franz. Fine-grained information flow analysis and enforcement in a java virtual machine. In *Annual Computer Security Applications Conference*, pages 463–475, 2007.
- [2] M. Dalton, H. Kannan, and C. Kozyrakis. Raksha: a flexible information flow architecture for software security. In *Proceedings* of the International Symposium on Computer Architecture, pages 482–493, 2007.
- [3] D. R. Engler, D. Y. Chen, and A. Chou. Bugs as inconsistent behavior: A general approach to inferring errors in systems code. In In Proceedings of ACM Symposium on Operating Systems Principles, pages 57–72, 2001.
- [4] Fortify. Fortify code analyzer. http://www.ouncelabs.com/, 2008.
- [5] C. L. Goues and W. Weimer. Specification mining with few false positives. In *Tools and Algorithms for the Construction and Analysis* of Systems, 2009.
- [6] V. Haldar, D. Chandra, and M. Franz. Dynamic taint propagation for Java. In *Proceedings of the Annual Computer Security Applications Conference*, pages 303–311, Dec. 2005.
- [7] C. A. R. Hoare. An axiomatic basis for computer programming. Communications of the ACM, 12:576—583, October 1969.
- [8] Y.-W. Huang, F. Yu, C. Hang, C.-H. Tsai, D.-T. Lee, and S.-Y. Kuo. Securing Web application code by static analysis and runtime protection. In *Proceedings of the Conference on World Wide Web*, pages 40–52, May 2004.
- [9] N. Jovanovic, C. Kruegel, and E. Kirda. Pixy: a static analysis tool for detecting Web application vulnerabilities (short paper). In *Proceedings* of the Symposium on Security and Privacy, May 2006.
- [10] T. Kremenek, P. Twohey, G. Back, A. Y. Ng, and D. R. Engler. From uncertainty to belief: Inferring the specification within. In *Symposium* on *Operating Systems Design and Implementation*, pages 161–176, Nov. 2006.
- [11] M. Krohn, A. Yip, M. Brodsky, N. Cliffer, M. F. Kaashoek, E. Kohler, and R. Morris. Information flow control for standard os abstractions. In *Proceedings of Symposium on Operating Systems Principles*, pages 321–334, 2007.
- [12] F. R. Kschischang, B. J. Frey, and H. A. Loeliger. Factor graphs and the sum-product algorithm. *IEEE Transactions on Information Theory*, 47(2):498–519, 2001.
- [13] Z. Li and Y. Zhou. Pr-miner: Automatically extracting implicit programming rules and detecting violations in large software code. In Proceedings of the European Software Engineering Conference, 2005.
- [14] B. Livshits. Improving Software Security with Precise Static and Runtime Analysis. PhD thesis, Stanford University, Stanford, California, 2006.

- [15] B. Livshits and M. S. Lam. Finding security errors in Java programs with static analysis. In *Proceedings of the Usenix Security Symposium*, pages 271–286, Aug. 2005.
- [16] B. Livshits and T. Zimmermann. DynaMine: Finding common error patterns by mining software revision histories. In *Proceedings of the International Symposium on the Foundations of Software Engineering*, pages 296–305, Sept. 2005.
- [17] M. Martin, B. Livshits, and M. S. Lam. Finding application errors and security vulnerabilities using PQL: a program query language. In Proceedings of the Conference on Object-Oriented Programming, Systems, Languages, and Applications, Oct. 2005.
- [18] M. Martin, B. Livshits, and M. S. Lam. SecuriFly: Runtime vulnerability protection for Web applications. Technical report, Stanford University, Oct. 2006.
- [19] A. McIver and C. Morgan. Abstraction, Refinement and Proof of Probabilistic Systems. Springer, 2004.
- [20] A. McIver and C. Morgan. Abstraction and refinement in probabilistic systems. SIGMETRICS Performance Evaluation Review, 32:41–47, March 2005.
- [21] Microsoft Corporation. Microsoft Code Analysis Tool .NET (CAT.NET). http://www.microsoft. com/downloads/details.aspx?FamilyId= 0178e2ef-9da8-445e-9348-c93f24cc9f9d&displaylang=en, 3 2009.
- [22] T. Minka, J. Winn, J. Guiver, and A. Kannan. Infer.NET 2.2, 2009. Microsoft Research Cambridge. http://research.microsoft.com/infernet.
- [23] A. Nguyen-Tuong, S. Guarnieri, D. Greene, J. Shirley, and D. Evans. Automatically hardening Web applications using precise tainting. In *Proceedings of the IFIP International Information Security Conference*, June 2005.
- [24] OunceLabs, Inc. Ounce. http://www.ouncelabs.com/, 2008.
- [25] T. Pietraszek and C. V. Berghe. Defending against injection attacks through context-sensitive string evaluation. In *Proceedings of the Recent Advances in Intrusion Detection*, Sept. 2005.
- [26] M. K. Ramanathan, A. Grama, and S. Jagannathan. Static specification inference using predicate mining. In *PLDI*, 2007.
- [27] A. Sabelfeld and A. Myers. Language-based information-flow security. *IEEE Journal on Selected Areas in Communications*, 21(1):5– 19, January 2003.
- [28] Z. Su and G. Wassermann. The essence of command injection attacks in web applications. In *Proceedings of POPL*, 2006.
- [29] S. Vandebogart, P. Efstathopoulos, E. Kohler, M. Krohn, C. Frey, D. Ziegler, F. Kaashoek, R. Morris, and D. Mazières. Labels and event processes in the Asbestos operating system. *ACM Trans. Comput.* Syst., 25(4):11, 2007.
- [30] L. Wall. Perl security. http://search.cpan.org/dist/perl/pod/perlsec.pod.
- [31] W. Weimer and G. C. Necula. Mining temporal specifications for error detection. In *Proceedings of the International Conference on Tools* and Algorithms for the Construction and Analysis of Systems, pages 461–476, 2005.
- [32] J. Whaley, M. Martin, and M. Lam. Automatic extraction of objectoriented component interfaces. In *Proceedings of the International* Symposium on Software Testing and Analysis, pages 218–228, 2002.
- [33] Y. Xie and A. Aiken. Static detection of security vulnerabilities in scripting languages. In *Proceedings of the Usenix Security Symposium*, pages 271–286, Aug. 2006.
- [34] J. Yang and D. Evans. Perracotta: mining temporal API rules from imperfect traces. In *Proceedings of the International Conference on Software Engineering*, pages 282–291, 2006.
- [35] J. S. Yedidia, W. T. Freeman, and Y. Weiss. Understanding belief propagation and its generalizations. *Exploring Artificial Intelligence* in the New Millennium, pages 239–269, 2003.
- [36] N. Zeldovich, S. Boyd-Wickizer, E. Kohler, and D. Mazires. Making information flow explicit in HiStar. In Proceedings of the Symposium on Operating Systems Design and Implementation, pages 263–278, 2006